

## EASY@WEIGHT

innovating in the packaging industry







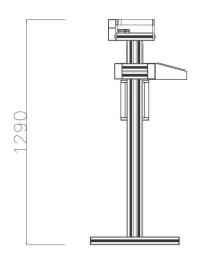
## **EASY@WEIGHT**

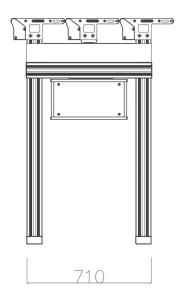
**EASY@WEIGHT Dynamic Scale.** 

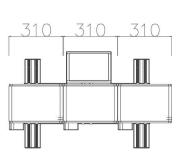
## **MACHINE CHARACTERISTICS:**

- ENTRANCE CONVEYOR
- WEIGHING BELT
- EXIT BELT
- DISCARD FOR CONTAINERS OUT OF RANGE
- MANUALLY ADJUSTABLE FEET IN HEIGHT +/- 100 mm
- MINIMUM WEIGHT 5 g
- MAXIMUM WEIGHT 3 Kg
- RESOLUTION 0,5 g
- SPEED REGULATION OF THE THREE BELTS
- •7" COLOUR TOUCH DISPLAY

TECHNICAL DATA	
ELECTRICAL CONSUMPTION	380 VAC- 50/60 Hz
PRODUCTION	Up to 10000 bph
DIMENSIONS	See layout







innovating in the packaging industry

